TITAN CAPITAL MANAGEMENT RESEARCH REPORT FOR: TCM BOND

Analyst: Brandon Bertnick Date: January 27, 2023

COMPANY/TICKER: L3 HARRIS, INC. 4.400% 06/15/2028





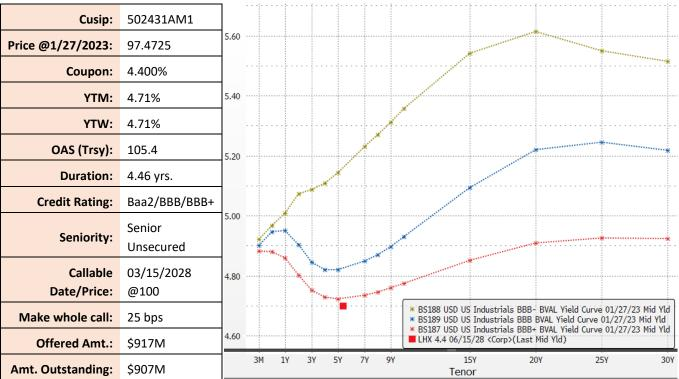
EXECUTIVE SUMMARY

The TCM Bond team recommends a sell of L3 Harris (LHX) 4.400% 2028 bond [502431AM1] (3.3% of the TCM Bond portfolio). Due to the outlook of declining corporate profits, the TCM Bond team's goal is to reduce our over-allocation in our corporate bonds, such as our BBBs. This bond is split-rated Baa2/BBB/BBB+ with a potential risk of being downgraded if its acquisition of Aerojet Rocketdyne (AJRD) is executed. The Ukraine War has additionally created a higher premium in the aerospace and defense sector, which makes now an adequate time to sell. This war will not last forever and may end sooner than anticipated given the potential for negotiations between Russia and Ukraine, making L3 Harris's premium unsustainable.

To summarize, primary drivers of this recommendation include:

- 1) LHX's inferior financial position compared to peers, exacerbated by future increases in leverage given their potential acquisition of AJRD.
- 2) With LHX's OAS declining in the last four months, this security has been significantly overvalued compared to the BBB OAS market from 2022 to early 2023.¹
- 3) In our profitability analysis, LHX ranks the lowest due to its below average performance in all metrics.

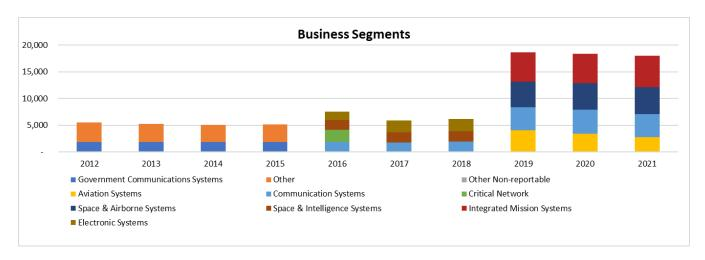
Key uncertainties include if the acquisition of Aerojet Rocketdyne is not executed and the potential for an elongated Ukraine conflict supporting aerospace and defense demand. An increase in U.S. defense spending to stimulate economic growth if rising interests rates cause a recession.



¹ See appendix for OAS charts.

COMPANY OVERVIEW

L3Harris Technologies, Inc. (LHX) is an American technology company that produces communication, electronic, surveillance, and reconnaissance systems for aerospace and defense applications. It serves customers in the aerospace, defense, and commercial markets, including the U.S. Department of Defense, other government agencies, and commercial customers. Some of the company's key products and services include satellite communication systems, aircraft systems, radar systems, and cyber security solutions. The company was formed in 2019 through the merger of L3 Technologies and Harris Corporation. It is headquartered in Melbourne, Florida, and operates in over 100 countries.



*Business Segment Data based on FactSet

									High	Lo
Rel Type	▼ Rel Rank	Company	Ctry	▼ Industry	▼ Relationship Value (\$)	Mkt Cap (\$)	Disclosures/ Source	3M Price Correlation	Key Risks	Key Events
	3	Lockheed Martin	USA	Defense Manufacturing	-	117,889	Direct	-0.08	-	-
	4	United States	USA	Sovereign	13,361	-	Direct	-	-	-
	20	State of Florida	USA	Province/State	-	-	Direct	-	-	-
	27	ViaSat	USA	United States Satellite Services	-	2,766	Reverse	0.58	-	-
	32	Richardson Electronics	USA	Other IT Distributors	-	313	Reverse	0.28	-	-
	33	Spire Global A	USA	Aerospace Equipment	-	192	Reverse	0.61	-	-
	35	TESSCO Technologies	USA	Other IT Distributors	-	47	Reverse	-0.55	-	-
	51	Raytheon Company	USA	Diversified Aerospace and Defense	-	-	Reverse	-	-	-
	52	Austal	AUS	Commercial Transportation Equipm	-	512	Reverse	0.78	-	-
	56	Deutsche Lufthansa	DEU	Air Passenger Transportation	-	11,341	Direct	-0.86	-	-

In December 2022, LHX announced its plan to acquire Aerojet Rocketdyne (AJRD) for \$4.7 million, following the Federal Trade Commission's block on Lockheed Martin's (LMT) attempt to purchase the company. LHX will need to take on additional debt to finance the acquisition, as it only has \$530 million in cash. LHX's pro forma net debt is expected to increase to \$11.2 billion, while it already has \$7.8 billion in debt. With an increase in debt, this may lead lenders to charge a higher interest rate on loans.

L3 Harris's financials show a significant effect from when L3 Technologies and Harris Corporation merged to become L3Harris in 2019. Since the merger, we have seen steady financials; however, L3Harris plans to acquire Aerojet Rocketdyne. If this acquisition is successful, pro forma net debt is expected to increase to \$11.2 billion.

Source: FactSet Fundament	als	Source: FactSet Fundamentals										
Condensed Financial L	Data	Capital Structure										
	DEC '21	DEC '20	DEC '19	JUN '18	JUN '17	JUN '16	5-yr. Avg.	L3Harris Technologies Inc (LHX)				
Revenue	\$16,771	\$16,121	\$15.843	\$9,766	\$9,080	\$9,170	\$12,792	Industrials <=Industry				
			,			73,170		Aerospace & Defense <	=Sub-Sector			
Growth	4.03%	1.76%	62.23%	7.55%	-0.98%		14.92%	Fully Diluted Market Cap.	40,999	85.7%		
Operating Margin	12.48%	11.93%	12.20%	18.96%	19.17%	20.51%	15.88%	+ Long-term Debt	5,806	12.1%		
Growth	4.63%	-2.19%	-35.65%	-1.10%	-6.54%		-8.17%	+ Short-term Debt	1,065	2.2%		
EBIT / Int. Expense	8.39x	8.04x	8.37x	6.89x	6.58x	6.72x	7.50x	- In-the-Money Convertible De - Cash & Equivalents	- -529	-1.1%		
Growth	4.37%	-3.94%	21.41%	4.84%	-2.09%		4.92%	+ Preferred Stock	-329	-1.1%		
Total Debt / EBITDA	2.21x	2.15x	2.20x	2.65x	2.87x	2.98x	2.51x					
Growth	2.83%	-2.50%	-16.69%	-7.79%	-3.54%		-5.54%	- In-the-Money Convertible Pfc	-			
LT Debt / Total								- Investments in Unconsol. Sub	0	0.0%		
*	28.79%	26.82%	24.55%	47.92%	48.81%	54.40%	38.55%	+ Non-Controlling Interest	102	0.2%		
Capital								+ Pension Liabilities	403	0.8%		
Growth	7.33%	9.26%	-48.77%	-1.82%	-10.29%		-8.86%	Enterprise Value	\$47,846	100%		

FINANCIAL COMPARISON

PROFITABILITY

2. PROFITABILITY	2. PROFITABILITY Factors (1 - best, 6 - worst: high is better except Total Debt)														
	Sales	Gross	EBIT												
	Growth	Margin	Margin	ROIC	ROE		Adjusted	Total	Sales	Gross	EBIT			Avg.	
Company Name	(3 yr.)	(NTM)	(NTM)	(NTM)	(NTM)	Sales	EBITDA	Debt	Growth	Margin	Margin	ROIC	ROE	Rank	Evaluation
L3Harris	9.60	27.86	16.34	4.31	12.59	\$17,814	\$3,194	\$7,938	4	3	2	4	4	3.3	Less Profitable
Lockheed Martin	10.93	13.05	12.83	26.23	70.92	\$67,044	\$10,461	\$16,646	3	4	4	1	1	3.0	Less Profitable
Keysight Tech	\$26	\$65	\$29	\$19	\$28	\$5,420	\$1,556	\$2,018	1	1	1	2	2	1.3	More Profitable
Timken	\$18	\$30	\$16	\$10	\$17	\$4,133	\$690	\$1,569	2	2	3	3	3	2.5	Profitable
Average	16.24	34.05	18.42	14.89	32.19	\$23,603	\$3.975	\$7.043							

- L3 Harris ranks the lowest in our profitability analysis with its below average profitability across all metrics
- L3Harris holds the lowest ranking for **3-year Sales Growth**, **Return on Invested Capital (ROIC)**, and **Return on Equity (ROE)**.
- L3Harris has the second least appealing **Gross Margin** within the peer group and is below the peer average.

LEVERAGE

3. LIQUIDITY, LEV	3. LIQUIDITY, LEVERAGE, YIELD (1 - best, 6 - worst: high is better for current ratio, EBITDA/Int. Exp, and yield; low is better for debt ratios and beta)															
RANK																
Company Name	Curr Ratio	EBITDA / Int. Exp	Net Debt / EBITDA	LT Debt/ Ttl Capital	FCF Yield	Dividend Yield	Beta	Diluted Shares	Curr Ratio	EBITDA / Int. Exp	Net Debt /	LT Debt/ Capital	Dividend Yield	FCF Yield	Debt Rank	Yield Rank
L3Harris	1.10	11.61x	2.30x	25.70	6.04	1.75	0.91	191.3	4	4	4	1	2	2	3.3	2.0
Lockheed Martin	1.28	17.17x	0.93x	48.96	5.35	2.98	0.81	265.1	3	2	2	4	1	3	2.8	2.0
Keysight Tech	3.01	19.82x	-0.02x	32.03	4.22	0.00	0.81	180.0	1	1	1	2	4	4	1.3	4.0
Timken	2.03	11.75x	2.00x	37.28	10.80	1.72	1.24	73.9	2	3	3	3	3	1	2.8	2.0
Average	1.85	15 09x	1 30x	35 99	6.60	1 61	0.94						•		•	

- L3Harris has the lowest **Current Ratio** within the peer group and below the peer average.
- L3Harris holds the least appealing **EBITDA/Interest Expense** which is ~30% below the peer group average. It's **Net Debt/EBITDA** is additionally almost double that of the peer group average. If LHX's acquires AJRD, LHX's financial position would only continue to deteriorate and lag its peers.

VALUATION ANALYSIS

PEER COMPARISON

5. BOND COMP	. BOND COMPARISON													
Adjust weight if desired by changing these figures=>										2.0	1.0	1.0	1.0	
Company Name	Cusip	Coupon	Maturity	Credit Rating (Moodys/S&P)	YTW	OAS (Trsy)	Altman Z-score (Bloomberg)	Outstanding Issuance	Duration	Yield Spread Rank	Default Risk Rank	Int. Rate Risk Rank	Financial Risk Score	Weighted Rank
L3Harris	502431AM1	4.400%	3/2028	Baa2/BBB/BBB+	4.71%	105.4	4.13	\$907,994,000	4.46 yrs.	4	3	1	3.25	3.1
max 2 bonds per co	трапу													
Lockheed Martin	539830AK5	8.500%	12/2029	A3/A-/A-	4.93%	130.7	4.90	\$183,000,000	5.29 yrs.	2	2	3	2.75	2.4
Keysight Tech	49338LAF0	3.000%	10/2029	Baa2/BBB/BBB	4.90%	128.0	7.84	\$500,000,000	5.84 yrs.	3	1	4	1.25	2.5
Timken	887389AK0	4.500%	12/2028	Baa2/BBB-	5.00%	135.5	3.64	\$400,000,000	5.06 yrs.	1	4	2	2.75	2.2
					·····					***************************************				

Average OAS and Z-score: 124.9 5.13

Overall Ranking: 4th

Our bond comparison shows that L3Harris's 4.400% 06/15/2028 bond is the worst among its peers, making it an ideal position to sell due to its low yield spread, default risk, and financial risk. LHX's spread is xx bps less than the BBB investment grade OAS market, indicating that it is overvalued. The TCM Bond team aims to decrease our allocation in lower-credit corporate securities as 2023 is expected to continue experiencing economic uncertainty. Additionally, the current market conditions, including the Ukraine war and inflation, make it a good time to sell the bond while it is at a high price.

Option-Adjusted Spread (OAS): 4th

LHX has the lowest OAS in its peer group. Its premium in the BBB market has been driving the price of this bond, indicating an opportune time to sell.

Modified Duration: 2nd

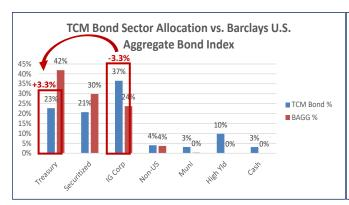
LHX has the most appealing ranking for duration at 4.50 years. Other securities from LHX's peers didn't provide similar maturity dates, which made this ranking the most comparable. Yet, with our portfolio's low duration, we plan to replace this with a higher duration bond that can help move our portfolio's duration closer to the benchmark.

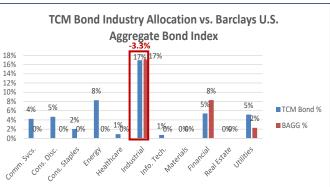
Financial Risk: 4th

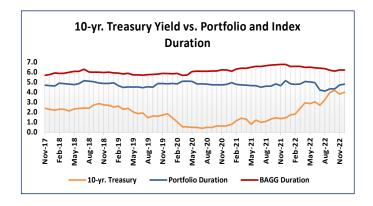
LHX's financial risk is the least attractive out of its peers. LHX has the worst **Current Ratio**, **Net Debt/EBITDA**, and **EBITDA/Interest Expense**. Additionally, LHX is planning to acquire AJRD, which is forecasted to increase its net debt, interest expense, and leverage ratio even further.

PORTFOLIO IMPACT AND SUMMARY

The TCM Bond team recommends selling our L3Harris bond maturing in 2028 to increase our portfolio's overall credit rating and position our portfolio's duration closer to the benchmark. If L3Harris's acquisition with Rocketdyne Aerojet is successful, this would increase their debt and pose a considerable risk to their financials. L3Harris's bond is overvalued as investors price in a sharp premium for the increased defense spending from the Ukraine War, even though this increased spending is not sustainable throughout our time horizon The TCM bond team prefers to sell this security and allocate the proceeds towards treasuries. We look to increase our credit quality and duration based on our outlook of continued economic uncertainty in 2023.



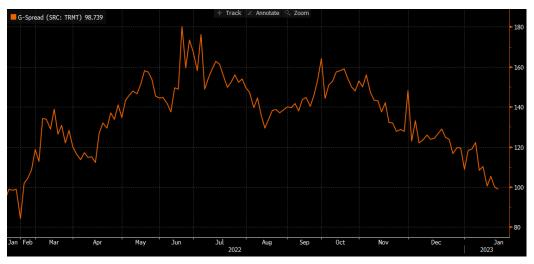




Weighted Average Statistics as of	Duration	Credit Quality
December 31, 2022		
TCM Bond Portfolio	4.81	A+
BAGG Index	6.22	AA
Difference:	-1.41	

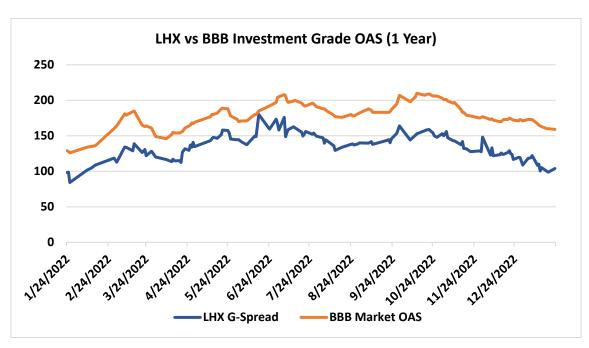
APPENDIX

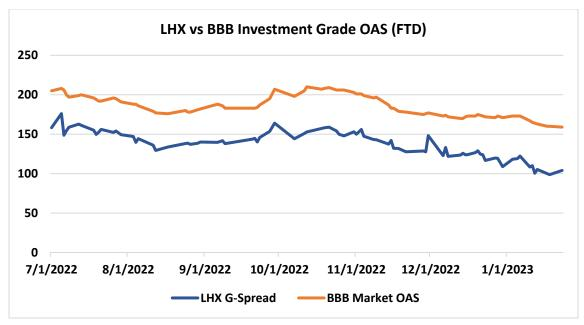
LHX G-SPREAD GRAPH



 The G-Spread graph indicates that the option-adjusted spread for LHX has decreased over the last four months.

LHX OAS VS. BBB INVESTMENT GRADE OAS MARKET





- In the last year and FTD periods, LHX has been significantly overvalued.
- The average difference in OAS between LHX and the BBB corporate market is -42.5 basis points.
- At the end of 2022, the OAS difference between LHX and the BBB corporate market concluded at -62 bps.

REFERENCES

L3Harris confirms deal to acquire Aerojet Rocketdyne for \$4.7B

https://seekingalpha.com/news/3918258-l3harris-confirms-deal-to-acquire-aerojet-rocketdyne-for-47b

L3Harris: Aggressive In Defense

https://seekingalpha.com/article/4565681-l3harris-aggressive-defense

L3Harris (NYSE:LHX) Gets a Boost with \$4.7B Acquisition of Aerojet Rocketdyne

https://www.tipranks.com/news/l3harris-nyselhx-snaps-up-aerojet-rocketdyne-nyseajrd-for-4-7b

Secular Trends to Balance Weaker Macro for US Industrials

https://www.fitchratings.com/research/corporate-finance/secular-trends-to-balance-weaker-macro-for-us-industrials-19-09-2022

Buy Raytheon, sell L3Harris going into 2023, Goldman says of defense stocks

https://seekingalpha.com/news/3917245-buy-raytheon-sell-l3harris-going-into-2023-goldman-says-of-defense-stocks

Federal funding for defense

https://my-ibisworld-com.lib-proxy.fullerton.edu/us/en/business-environment-profiles/c102/business-environment-profile

Telecommunication Networking Equipment Manufacturing in the US

https://my-ibisworld-com.lib-proxy.fullerton.edu/us/en/industry/33421/industry-outlook

Non-NATO defense spending

https://my-ibisworld-com.lib-proxy.fullerton.edu/us/en/business-environment-profiles/a6000/business-environment-profile#outlook

Defenses Carved Into the Earth

https://www.nytimes.com/interactive/2022/12/14/world/europe/russian-trench-fortifications-in-ukraine.html

What Putin's War in Ukraine Reveals About Russia—and the Likely Path Ahead

https://www.wsj.com/articles/russia-war-ukraine-putin-whats-next-11670851829?mod=Searchresults_pos14&page=7

Ukraine Can Win the War. But the Cost May Be Too High for the West.

https://www.wsj.com/articles/u-s-and-allies-confront-cost-of-aid-assuring-ukraine-victory-over-russia-11670733607?mod=Searchresults pos13&page=8

As Ukraine Retakes Kherson, U.S. Looks to Diplomacy Before Winter Slows Momentum

https://www.wsj.com/articles/as-ukraine-retakes-kherson-u-s-looks-to-diplomacy-before-winter-slows-momentum-11668345883?mod=article inline

The Russia-Ukraine war and its ramifications for Russia

https://www.brookings.edu/articles/the-russia-ukraine-war-and-its-ramifications-for-russia/

Ben Hodges: Ukraine has reached an irreversible momentum

https://odessa-journal.com/ben-hodges-ukraine-has-reached-an-irreversible-momentum/

Will L3Harris Repeat Lockheed Martin's Mistake?

https://www.fool.com/investing/2022/12/26/will-l3harris-repeat-lockheed-martins-mistake/

ICE BofA BBB US Corporate Index Option-Adjusted Spread

https://fred.stlouisfed.org/series/BAMLCOA4CBBB/